

### D44014-

base number

Color Finish
Temperature Options

1.To build a product code in our configurator select the specify button on the base model # product page

2. To build a manual product code on this datasheet choose from the options listed below in blue font and add the suffix to the base model #

### GENERAL

CLITERAL	
Series: Tecla	
Brand: Icone	
Division: Design	
Mounting Type: Portable	
Mounting Location: Table	
Subcategory: On/Off Switch	

### PHYSICAL

Shape: Abstract	
Length (mm): 790	
Length (in): 31 1/8	
Height (mm): 900	
Height (in): 35 1/16	
Light Distribution: Direct	
Fixture Finish: WHI / BLK	
Fixture Material: Metal	

#### EI ECTDICAI

ELE	CTRICAL
Lam	np Type: LED
Inpu	ut Wattage (W): 5
Dim	ming: In-Line Dimming
Con	trol Gear: Optical Sensor
Driv	rer Location: Inline Transformer Plug
Inpu	ut Voltage (V): 120
Out	nut Voltage (V): 24


### LED

Number of LEDs: 1	
Color Temperature (°K): 2700 / 3000	
Nominal Lumen (lm): 536	
CRI: >90 CRI	
Lamp Life (hrs): 50000	

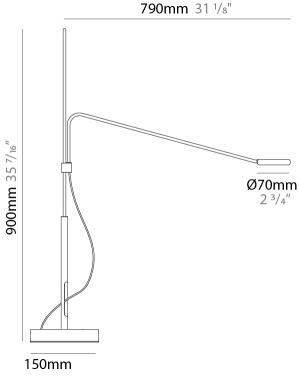
# OPTICAL

### **RATINGS AND CERTIFICATIONS**

Certified By: Certified for North American Standards	
IP rating: IP20	











D44014-

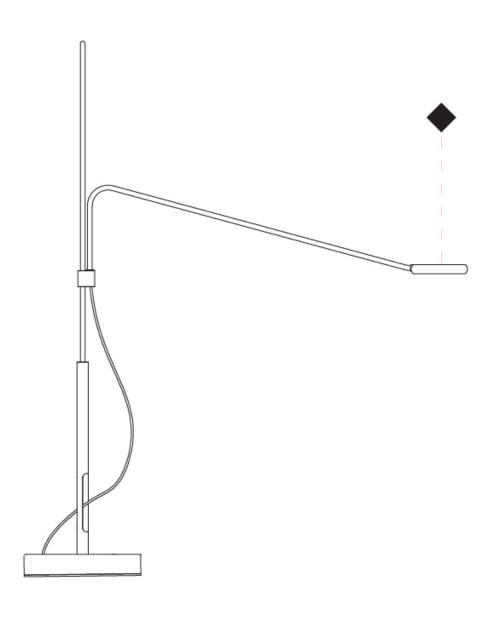
PROJECT

TYPE

SPECIFIER

QUANTITY

DATE







### D44017-

base number Color Temperature Options

1.To build a product code in our configurator select the specify button on the base model # product page

2. To build a manual product code on this datasheet choose from the options listed below in blue font and add the suffix to the base model #

### GENERAL

Series: Tecla	
Brand: Icone	
Division: Design	
Mounting Type: Portable	
Mounting Location: Floor	
Subcategory: On/Off Swite	ch

### PHYSICAL

Shape: Abstract	
Length (mm): 790	
Length (in): 31 1/8	
Height (mm): 1500	
Height (in): 59 ½	
Light Distribution: Direct	
Fixture Finish: WHI / BLK	
Fixture Material: Metal	

-	ELECTRICAL
1	Lamp Type: LED
į	Input Wattage (W): 5
Ī	Dimming: In-Line Dimming
	Control Gear: Optical Sensor
Ī	Driver Location: Inline Transformer Plug
į	Input Voltage (V): 120
	Output Voltage (V): 24

### LED

Number of LEDs: 1		
Color Temperature (°K): 2700 / 3000		
Nominal Lumen (lm): 536		
CRI: >90 CRI		

### Lamp Life (hrs): 50000

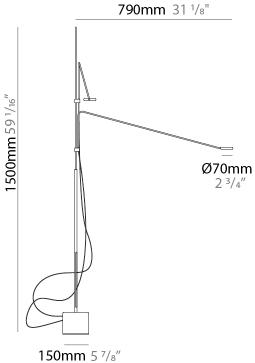
### OPTICAL

# **RATINGS AND CERTIFICATIONS**

Certified By: Certified for North American Standards	
IP rating: IP20	

PROJECT TYPE SPECIFIER QUANTITY DATE



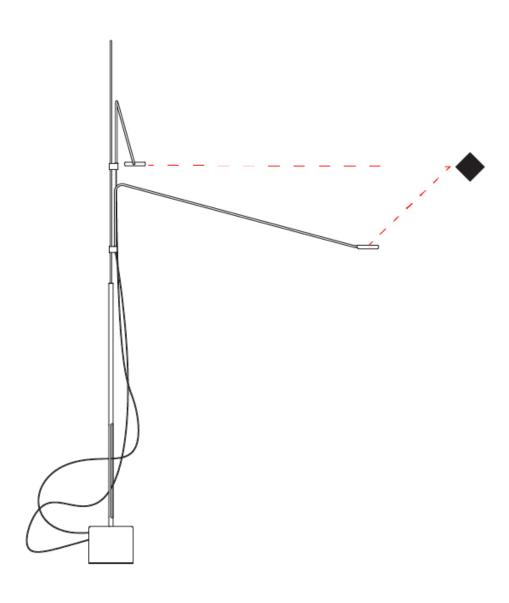






D44017-

PROJECT	
TYPE	
SPECIFIER	_
QUANTITY	_
DATE	







# D44018-

base number

Color	Finish
Temperature	Options

1.To build a product code in our configurator select the specify button on the base model # product page

2. To build a manual product code on this datasheet choose from the options listed below in blue font and add the suffix to the base model #

#### GENERAL

<del></del>
Series: Tecla
Brand: Icone
Division: Design
Mounting Type: Portable
Mounting Location: Floor
Subcategory: On/Off Switch

### PHYSICAL

FHISICAL	
Shape: Abstract	
Length (mm): 790	
Length (in): 31 1/8	
Height (mm): 1500	
Height (in): 59 ½	
Light Distribution: Direct	
Fixture Finish: WHI / BLK	
Fixture Material: Metal	

ELECTRICAL	
Lamp Type: LED	
Input Wattage (W): 10	
Dimming: In-Line Dimming	
Control Gear: Optical Sensor	
Driver Location: Inline Transformer Plug	
Input Voltage (V): 120	
Output Voltage (V): 24	

### LED

Number of LEDs: 2	
Color Temperature (°K): 2700 / 3000	
Nominal Lumen (lm): 1072	
CRI: >90 CRI	
Lamp Life (hrs): 50000	

# OPTICAL

Adjustability: Rotating

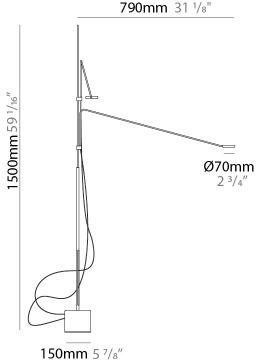
# RATINGS AND CERTIFICATIONS

Certified By: Certified for North American Standards

IP rating: IP20





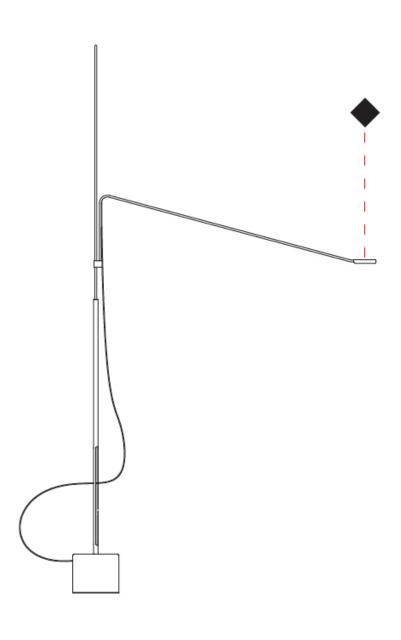






D44018-

PROJECT	
ТУРЕ	_
SPECIFIER	_
QUANTITY	_
DATE	_








# **TECLA**

PROJECT		
TYPE		
SPECIFIER		
QUANTITY		
DATE		

### **Fixture Finish**

White - WHI



**Digital:** Not all screens are calibrated the same, and therefore, colors will appear differently between screens. **Physical:** When texture is involved, there will be variations in color, character and tone within a product series and between product families.





# **TECLA**

# **LEGEND**

Т		_			special LED (upon request) RGR_RGRW_tunable
	floor-mounted	¥	pivotable	⊛	special LED (upon request) RGB, RGBW, tunable, gold+, meat+, art+, fashion+
7	wall and ceiling: recessed and surface mounted	S	rotating	0	warm dim / natural dimming LED
$\uparrow$	ceiling-mounted and wall-mounted	Œ	illuminate tilted	0	rechargeable battery powered
$\rightarrow$	wall-mounted	I	color of suspension cable	THESE	fixture with natural vivid LED (upon request)
Y	omni-directional light distribution	↓	length of suspension cable	CRI	color rendering index
	direct light distribution		reflector degree selection	<b>(K)</b>	color temperature
	direct/indirect light distribution	s s	super spot	(LM)	lumen (luminous flux)
Y	indirect light distribution	*	lens	₩ <u></u>	efficacy (lumens per watt)
	asymmetric light distribution	$\otimes$	lens pack	UGR	Unified Glare Rating (UGR) range from 5-40
X	aura light distribution	0	shine ring	*	marine grade (AISI 316 stainless steel)
R	round wall or ceiling cut-out	0	integrated shine ring with diffuser	3	walk on
7	square wall or ceiling cut-out		free individual colors 01-29	<b>②</b>	drive on
4	the supplied jig specifies the cutout dimensions	Ĉ	individual colors: 00 (free of charge), 01-25 (extra charge)	DSC	Dark Sky Compliance
<b>□+,</b> +	minimum distance (meters) lamp - object	<b>•</b>	luminaire part to be colored (F1)	Ġ	Americans with Disabilities Act (less than 4" off the wall located between 27"-84" from floor)
$\hat{\pm}$	recessed depth	lack	luminaire part to be colored (F2)		lamp protected against explosion
<b></b>	ceiling thickness in mm		luminaire part to be colored (F3)		blown glass using traditional methods by master glass blower
1	ceiling thickness selection		luminaire part to be colored (F4)	<b>♦</b> ®	acoustic material
	dimmable DP (phase), DV (0-10V), DD (dali), DS (step-dim)	•	luminaire part to be colored (F5)		protection class I, protection insulation
<b>₹</b>	included or excluded LED driver/transformer/ control gear	•	color of 3-circuit adaptor		protection class II, protection insulation
8	separately switchable	$\odot$	indirect diffuser	. <b>(1)</b>	ETL Certified to UL and CSA Standards
<b>9</b>	sensor	O	direct diffuser	։ (Մ) ու	UL Certified to UL and CSA Standards
	remote control	1	ball-proof (upon request)	<b>(1)</b>	CSA Certified to UL and CSA Standards
9	available upon request	0	accessory	<b>(Z</b> )	Certified for North American Standards

# **IP RATING**

IP20	protected against ingress of solid bodies greater than 12.5mm (finger)
IP33	protected against ingress of solid bodies greater than 2.5mm protected against sprays of water up to 60 degrees from the vertical (rain)
IP40	protected against ingress of solid bodies greater than 1mm (wire) no protection against the ingress of moisture
IP43	protected against ingress of solid bodies greater than 1mm (wire) protected against sprays of water up to 60 degrees from the vertical (rain)
IP44	protected against ingress of solid bodies greater than 1mm (wire) protected against water splashed from all directions
IP54	protected against limited ingress of dust (wet rooms/covered outdoor areas) protected against water splashed from all directions
IP65	protected against ingress of dust protected against jets of water
IP66	protected against ingress of dust protected against powerful jets of water or heavy seas
IP67	protected against ingress of dust protected against immersion of water between 15cm - 1m for 30 minutes
IP68	protected against ingress of dust protected against immersion of water under pressure for long periods

# **IK RATING**

IK02	protected against 0.2 joules impact (equivalent to 0.25kg mass dropped from 80mm above the surface)
ІКОЗ	protected against 0.35 joules impact (equivalent to 0.25kg mass dropped from 140mm above the surface)
IK04	protected against 0.5 joules impact (equivalent to 0.25kg mass dropped from 200mm above the surface)
IK05	protected against 0.7 joules impact (equivalent to 0.25kg mass dropped from 280mm above the surface)
IK06	protected against 1 joules impact (equivalent to 0.25kg mass dropped from 400mm above the surface)
IK07	protected against 2 joules impact (equivalent to 0.5kg mass dropped from 400mm above the surface)
IK08	protected against 5 joules impact (equivalent to 1.7kg mass dropped from 300mm above the surface)
IK09	protected against 10 joules impact (equivalent to 5.0kg mass dropped from 200mm above the surface)

protected against 20 joules impact (equivalent to 5.0kg mass dropped from 400mm above the surface)

protected against 0.14 joules impact (equivalent to 0.25kg mass dropped from 56mm above the surface)